

PURECELL SYSTEM BENEFITS

Energy Security

Proven PAFC fuel cell technology that is setting durability records

Energy Productivity

Increased efficiency and continuous on-site generation reduces energy costs

Energy Responsibility

Ultra-low emissions equals sustainability

PURECELL SYSTEM COMPETITIVE ADVANTAGES

Long Life

Industry leading 10-year cell stack life assures high availability and low service cost

Modular & Scalable

Solutions for multi-megawatt applications to meet growing energy demand

Experience

Most knowledgeable and experienced team in the industry

High Efficiency

Up to 90% total CHP Efficiency

Grid-Independence

Proven performance delivering power when the utility grid fails

Load Following

Capable of dispatching power to match building needs

Small Footprint

Highest power density among clean generation technologies

Flexible Siting

Indoor, outdoor, rooftop, multi-unit

RATED POWER OUTPUT: 440KW, 480VAC/60HZ

		Operati	ng Mode
Characteristic	Units	Maximum Power ¹	Baseload Power ¹
Electric Power Output ¹	kW/kVA	440/440	400/471
Electrical Efficiency	%, LHV	41%	42%
Peak Overall Efficiency	%, LHV	90%	90%
Gas Consumption	MMBtu/h, HHV (kW)	4.06 (1,190)	3.60 (1,056)
Gas Consumption ²	SCFH (Nm ³ /h)	3,961 (106.1)	3,515 (94.2)
High Grade Heat Output @ up to 250°F¹	MMBtu/h (kW)	0.76 (223)	0.64 (188)
Low Grade Heat Output @ up to 140°F ¹	MMBtu/h (kW)	0.99 (290)	0.88 (258)

FUEL

Supply	Natural Gas	S
Inlet Pressure	10 to 14 in. water (2.5 - 3.5 mbar)

EMISSIONS^{3,4}

NOx	0.01 lbs/MWh (0.006 kg/MWh)
CO	
VOC	0.02 lbs/MWh (0.009 kg/MWh)
SO ₂	Negligible
=	Negligible
CO ₂ ¹ (electric only)	
(with full heat recovery)	495 lbs/MWh ⁵ (225 kg/MWh)

OTHER

Ambient Operating Temp	20°F to 104°F (-29°C to 40°C)
Sound Level	<65 dBA @ 33 ft. (10m)
Water Consumption	None (up to 86°F (30°C) Ambient Temp.)
Water Discharge	None (Normal Operating Conditions)

CODES AND STANDARDS

ANSI/CSA FC1-2014: Stationary Fuel Cell Power Systems
UL1741-2010: Inverters for Use With Distributed Energy Resources

NOTES

- 1. Average performance during 1st year of operation.
- 2. Based on natural gas higher heating value of 1025 Btu/SCF (40.4 MJ/Nm3)
- 3. Emissions based on 440 kW operation.
- 4. Fuel cells are exempt from air permitting in many U.S. states.
- i. Includes CO₂ emissions savings due to reduced on-site boiler gas consumption

Doosan Fuel Cell America, Inc.

Corporate Headquarters 195 Governor's Highway South Windsor, CT 06074 860.727.2253

www.doosanfuelcell.com

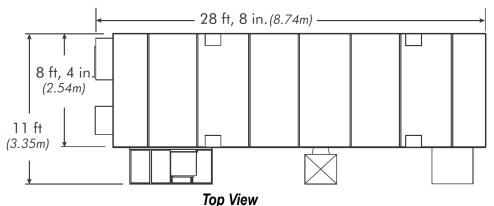


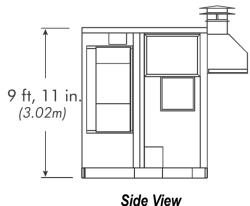


PureCell® Model 400

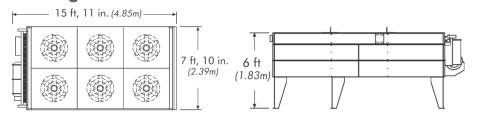
SYSTEM DIMENSIONS

Power Module





Cooling Module



PHYSICAL SPECIFICATIONS				
	Power Module	Cooling Module		
Length	28' 11" (8.74m)	15' 11" (4.85m)		
Width	8′ 4″ (2.54m)	7′ 10″ (2.39m)		
Height	9′ 11″ (3.02m)	6' 0" (1.83m)		
Weight	57,000 lb (27,216 kg)	3,190lb (1,447 kg)		

PURECELL ADVANTAGE

Top View

OFFSET 3x MORE CO₂









Side View

CAPACITY FACTOR



CO₂ OFFSET



USE LESS LAND



Doosan Fuel Cell America, Inc.

Corporate Headquarters 195 Governor's Highway South Windsor, CT 06074 860.727.2253

www.doosanfuelcell.com